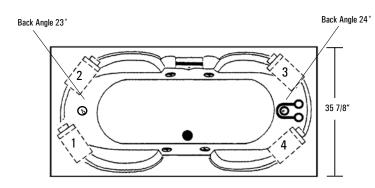
CASTAWAY



LUXURY SERIES MODEL # AI7236CL



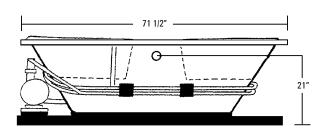


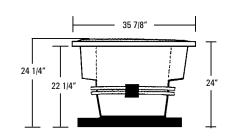


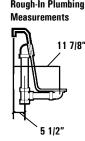












SPECIFICATIONS:

GENERAL SPECIFICATIONS:

Tub Size 71 1/2" x 35 7/8" x 24 1/4"

182 cm x 91 cm x 64 cm

Bathing Well 44" long

18" wide

22 3/4" interior depth

Shipping Weight 213 lbs. / 97 kg **Tub Weight Filled** 788 lbs. / 357 kg 80 gal. / 303 L Gallons to Overflow

Gallons to Operate 1 bather: 61 gal. / 231 L

2 bathers: 42 gal. / 159 L

ELECTRICAL SPECIFICATIONS:

1.75 HP; 12 AMP; 110V Pump Requirement

15 AMP; 110V, separate circuit

required protected w/ Class A GFCI

Optional Heater 1.5 kW; 12.5 AMP; 110V Requirement 15 AMP; 110V, separate circuit

required protected w/ Class A GFCI

This unit is not recommended for shower installations.

STANDARD EQUIPMENT:

8 Hydrotherapy Jets including:

- 4 Full Size Pressure-Flo Hydrotherapy Jets
- 2 Recessed Rotary Massage Jets
- 2 StressEaz Neck & Shoulder Therapy Jets

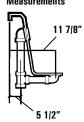
Aquatic Quality Features:

- 1.75 HP Run-Dry Pump with 20-Minute Timer
- Bath-Side On/Off Electronic Button
- "Quiet Pad" Anti-Vibration Pump Mount for Quiet Pump Operation
- Color Matched Grab Bar
- 4 Arm Rests
- Slip Resistant Floor
- Pre-leveled ABS Support Base
- Heat-bent Rigid PVC Piping for Optimum Sanitary Conditions
- Durable, Easy to Clean, Lucite® Cast Acrylic Surface
- · Available in 8 Standard No-Charge Colors

UL & IAPMO Listed, Factory Tested

Limited Lifetime Warranty

Rough-In Plumbing



OPTIONAL EQUIPMENT:

- · Chromatherapy LED Lighting
- Comfort Pillow Oval or Rectangle
- Chrome, Polished Brass, Gold, Polished Nickel or Satin Nickel
- · Grab Bar
 - White, Biscuit Chrome, Polished Brass, Gold, Polished Nickel, Satin Nickel or Oil Rubbed Bronze
- 1.5 kW Inline Maintenance Heater
- Lift & Turn Waste and Overflow
- Chrome, Polished Brass, Gold, Polished Nickel, Satin Nickel or Oil Rubbed Bronze
- · Cable Drive Waste and Overflow
 - Chrome, Polished Brass, Gold, Polished Nickel, Satin Nickel, Oil Rubbed Bronze or Color Matched (Bone, White and Biscuit Only)
- 2 HP, 3-Speed Run-Dry Pump Upgrade
- **Optional Pump Location**
- Remote Pump Location
- Color Matched Acrylic Skirt
- Hand Held Jet Chrome or Polished Brass
- Premium Colors

All acrylic colors featured by Aquatic match the industry's leading fixture manufacturers.

Fax-On-Demand **Document # 1033**



The manufacturer accepts a 1/4" variance. There are variations on each tub and specifications are subject to change as we improve upon our product as required. The dimensions needed for site preparation and structure building should be measured from the tub; Aquatic Industries, Inc. assumes no responsibility for preparatory work. www.aguaticwhirlpools.com 800.555.5324